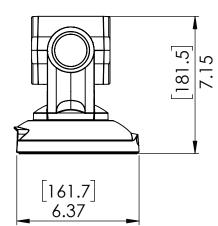


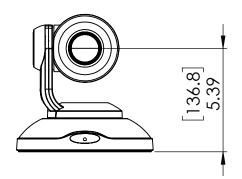


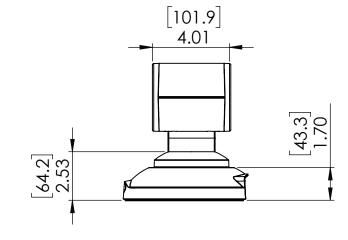
SIDE VIEW 1

FRONT VIEW

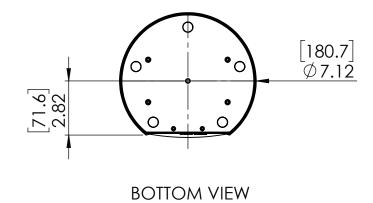
SIDE VIEW 2







[89.5] Ø3.52



UNLESS OTHERWISE NOTED: DIMENSIONS ARE IN INCHES DIMENSIONAL LIMITS APPLY AFTER FINISH MACHINED SURFACES 125 EDGES & FILLETS R .005/.015 FRACTIONS ± 1/32 ANGLES ± 1° DEC. .XX = ± .015 .XXX = ± .005 .XXXX = ± .0002 TITLE

